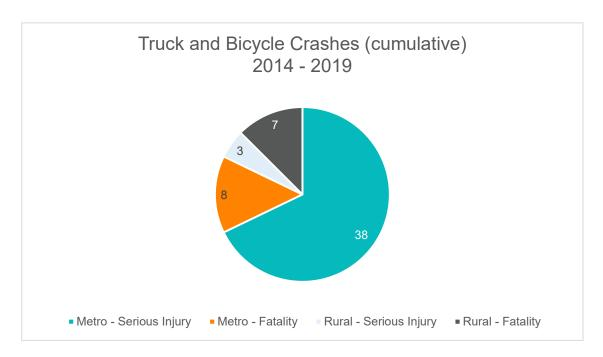
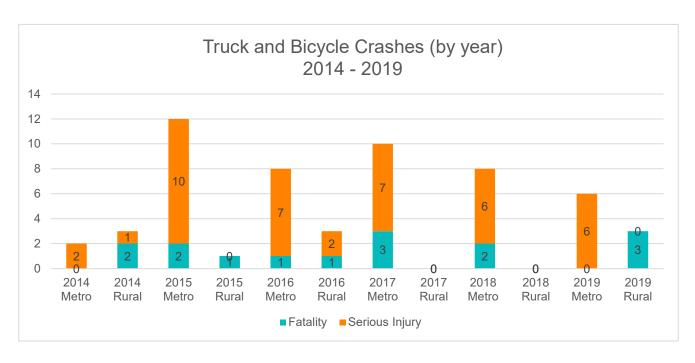
Victoria, Australia

Whole year: 2014, 2105, 2016, 2017, 2018

Part year: to June 2019

Total number of crashes by year

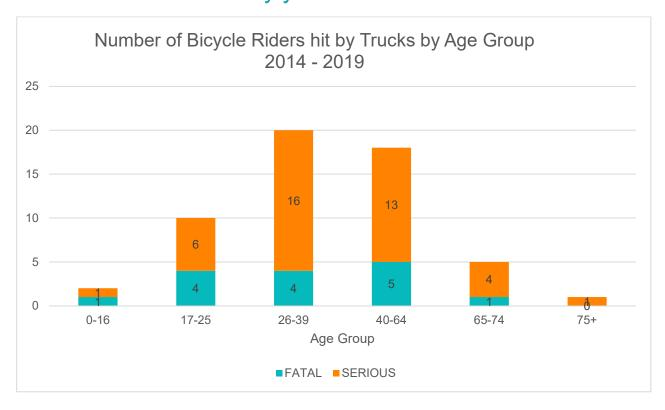






Victoria, Australia

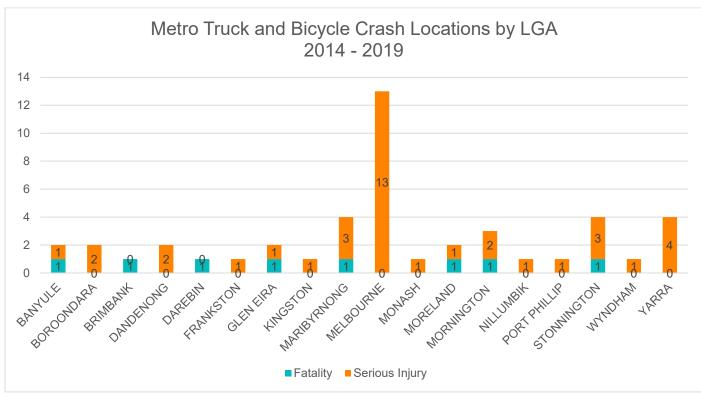
Total number of crashes by year – cont.

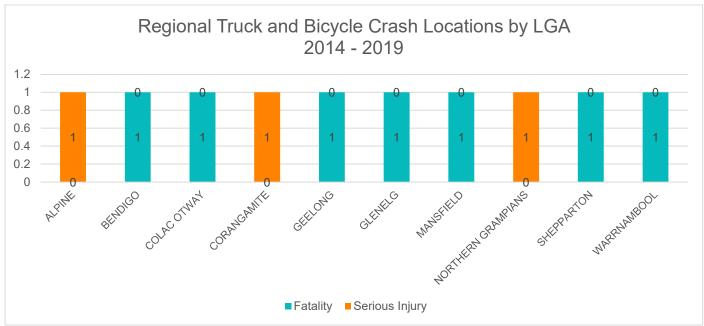




Victoria, Australia

Crash locations by LGA

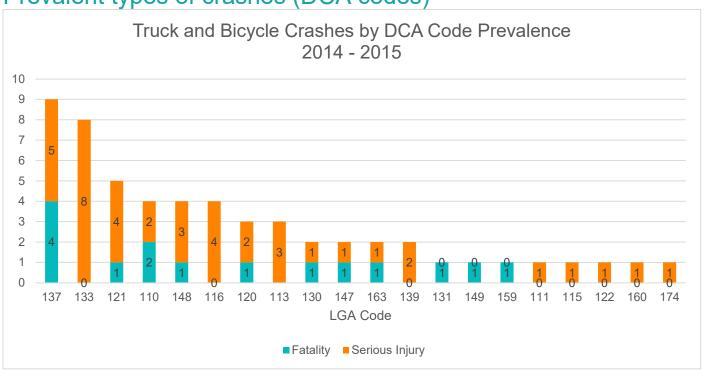






Victoria, Australia

Prevalent types of crashes (DCA codes)



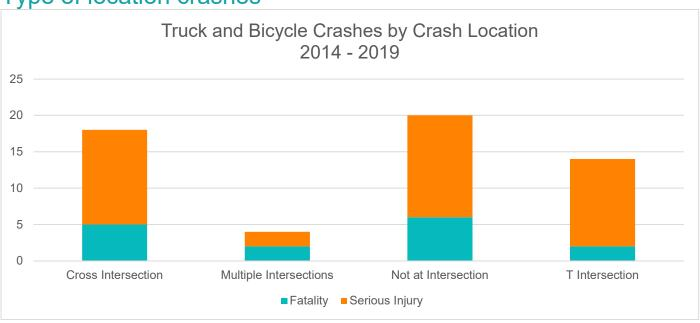
Prevalent types of crashes (DCA codes)

DCA	Fatal Accident	Serious Injury Accident	Total Crashes
DCA 137 Left turn side swipe, vehicles in parallel lanes	4	5	9
DCA 133 Lane side swipe, vehicles in parallel lanes	0	8	8
DCA 121 Failure of a right turning vehicle to give way to an oncoming vehicle travelling straight through an intersection	1	4	5
DCA 110 Failure of a vehicle to give way at a cross intersection	2	2	4
DCA 148 Vehicle off footpath strikes vehicle on carriageway.	1	3	4
DCA 116 Vehicle from adjacent direction at intersection, left near	0	4	4



Victoria, Australia

Type of location crashes



Crashes by truck body type

